

## MONTHLY MEMBERSHIP PROGRESS REPORT

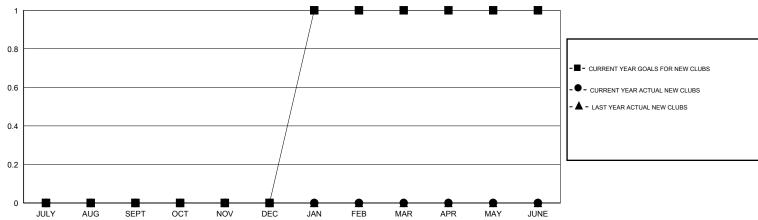
District 1 J

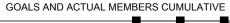
Results as of: 12/31/2015

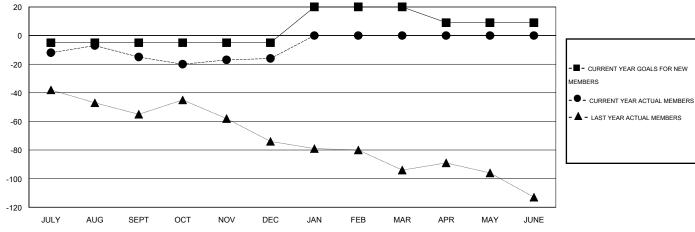
## GMT: THOMAS MATNEY LOCATION ILLINOIS GMT CA 1

		Clubs			Members				
RESULTS FOR 2015-2016					RESULTS FOR 2015-2016				
QUARTER	NEW CLUB GOAL	NEW CLUBS	DROPPED CLUBS	NET GAIN/LOSS	QUARTER	NEW MEMBER GOAL	CHARTER AND NEW MEMBERS ADDED	DROPPED MEMBERS	NET GAIN/LOSS
JULY/AUG/SEPT	0	0	0	0	JULY/AUG/SEPT	-5	44	59	-15
OCT/NOV/DEC	0	0	0	0	OCT/NOV/DEC	0	42	43	-1
JAN/FEB/MAR	1	0	0	0	JAN/FEB/MAR	25	0	0	0
APR/MAY/JUNE	0	0	0	0	APR/MAY/JUNE	-11	0	0	0

## GOALS AND ACTUAL NEW CLUBS CUMULATIVE







DROPPED CLUBS: 0  DROPPED MEMBERS		31 CLUBS OF 63 ADDED 1 OR MORE NEW MEMBERS	GENDER DISTRIBUTION           MALE         1,868 (80.31%)           FEMALE         458 (19.69%)	
DECEASED CLUB CANCELLED OTHER	16 0 86	CLICK HERE FOR HEALTH ASSESSMENT DATA	FAMILY UNIT MEMBERS HEAD OF HOUSEHOLD	201 95
TOTAL	102		NON-HEAD OF HOUSEHOLD	106